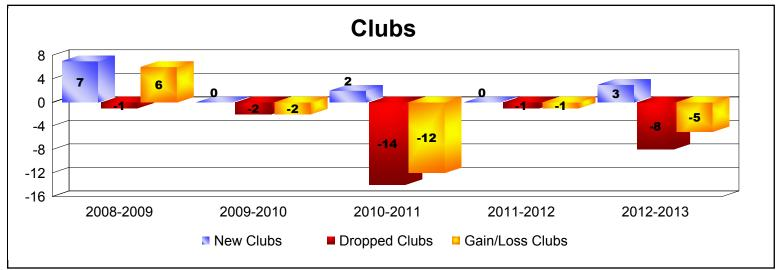
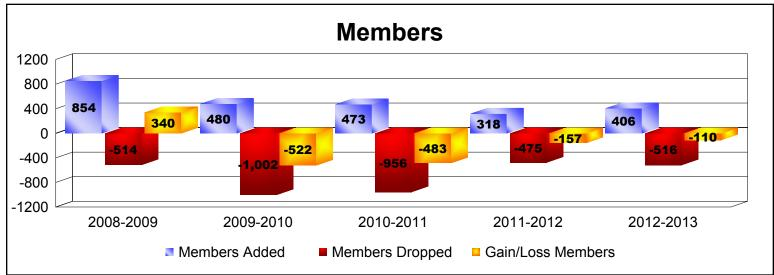
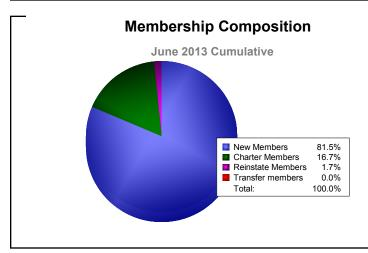
District 354 A

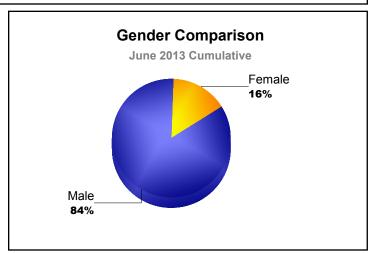
As of June 2013 Cumulative

Year	New Clubs	Dropped Clubs	Gain/ Loss Clubs	New Members	Charter Members	Reinstate Members	Transfer Members	Total Member Added	Total Members Dropped	Gain/ Loss Members
2008-2009	7	-1	6	667	167	18	2	854	-514	340
2009-2010	0	-2	-2	466	0	12	2	480	-1002	-522
2010-2011	2	-14	-12	365	50	52	6	473	-956	-483
2011-2012	0	-1	-1	302	0	4	12	318	-475	-157
2012-2013	3	-8	-5	331	68	7	0	406	-516	-110
Average	2	-5	-3	426	57	19	4	506	-693	-186









MBR0065 Page 1 of 1 9/12/2013 11:20:18AM